

# Arcadia Association of REALTORS®

March 2024

Existing SFR Sales

Existing SFR Median Price Existing SFR
Median
Price/Sq. Ft.

Existing SFR
Median
Sales-to-List
Ratio (%)

Snapshot



97

\$850K

\$586

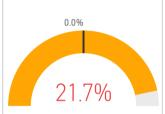
101.3%

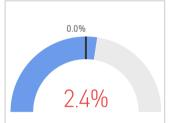
YoY % Chg.



6.6%

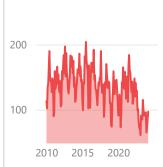


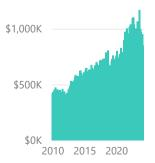


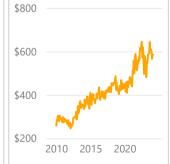


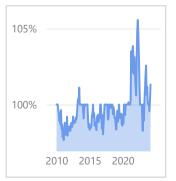
**Trends** 











**Definitions** 



Existing SFR Sales: Closed

transactions of properties listed on various MLSs across the state during the current month for the selected geography and property characteristics.

### Existing SFR Median Price:

Median price of all closed sales listed on MLSs across the state during the current month for the selected geography and property characteristics.

## Existing SFR Med. Price/Sq. Ft.:

Median price per square foot of all closed sales listed on MLSs during the current month for the selected geography and property characteristics. Existing SFR Med. Sales-to-List

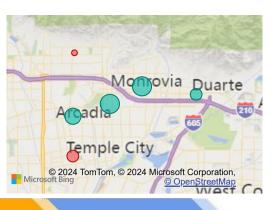
Ratio (%): Gap between selling and listing prices for homes sold on MLSs during the month for the selected area and property characteristics.





Arcadia, Bradbury, Duarte, Monrovia, Sierra Madre & Temple City (Members)

March 2024



Existing SFR Sales

Existing SFR Median Price Existing SFR
Median
Price/Sq. Ft.

Existing SFR

Median

Sales-to-List

Ratio (%)

Snapshot



21

\$1,490K

\$652

99.5%

YoY % Chg.



23.5%

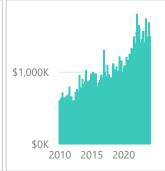
-1.3%

-5.4%

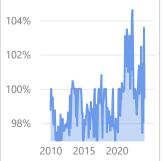
-0.5%

**Trends** 





\$500



**Definitions** 



transactions of properties listed on various MLSs across the state during the current month for the selected geography and property

Existing SFR Sales: Closed

characteristics.

Existing SFR Median Price:

Median price of all closed sales listed on MLSs across the state during the current month for the selected geography and property characteristics.

Existing SFR Med. Price/Sq. Ft.:

Median price per square foot of all closed sales listed on MLSs during the current month for the selected geography and property characteristics. Existing SFR Med. Sales-to-List

Ratio (%): Gap between selling

Ratio (%): Gap between selling and listing prices for homes sold on MLSs during the month for the selected area and property characteristics.





Arcadia, Bradbury, Duarte, Monrovia, Sierra Madre & Temple City (All Boards)

March 2024



Existing SFR Sales

Existing SFR Median Price Existing SFR
Median
Price/Sq. Ft.

Existing SFR

Median

Sales-to-List

Ratio (%)

Snapshot



52

\$1,447K

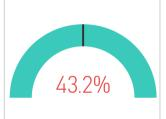
\$652

99.7%

YoY % Chg.



13.0%

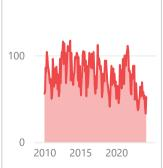


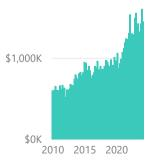
-0.3%



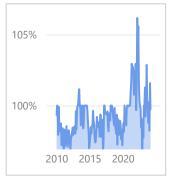
**Trends** 











**Definitions** 



Existing SFR Sales: Closed

transactions of properties listed on various MLSs across the state during the current month for the selected geography and property characteristics.

# Existing SFR Median Price:

Median price of all closed sales listed on MLSs across the state during the current month for the selected geography and property characteristics.

### Existing SFR Med. Price/Sq. Ft.:

Median price per square foot of all closed sales listed on MLSs during the current month for the selected geography and property characteristics. Existing SFR Med. Sales-to-List

Ratio (%): Gap between selling and listing prices for homes sold on MLSs during the month for the selected area and property characteristics.