





Arcadia Association of REALTORS®

April 2025

Existing SFR Sales

Existing SFR Median Price Existing SFR
Median
Price/Sq. Ft.

Existing SFR
Median
Sales-to-List
Ratio (%)

Snapshot



106

\$954K

\$581

100.2%

YoY % Chg.



11.6%

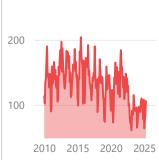


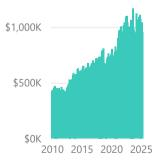




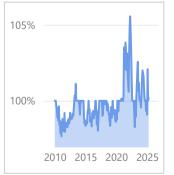
**Trends** 











**Definitions** 



Existing SFR Sales: Closed

transactions of properties listed on various MLSs across the state during the current month for the selected geography and property characteristics.

## **Existing SFR Median Price:**

Median price of all closed sales listed on MLSs across the state during the current month for the selected geography and property characteristics.

## Existing SFR Med. Price/Sq. Ft.:

Median price per square foot of all closed sales listed on MLSs during the current month for the selected geography and property characteristics. Existing SFR Med. Sales-to-List

Ratio (%): Gap between selling and listing prices for homes sold on MLSs during the month for the selected area and property characteristics.





© 2025 TomTom, © 2025 Microsoft Corporation,

Microsoft Bing

© OpenStreetMap

Arcadia, Bradbury, Duarte, Monrovia, Sierra Madre & Temple City (Members)

**April 2025** 

~

Existing SFR Sales Existing SFR Median Price Existing SFR
Median
Price/Sq. Ft.

Existing SFR
Median
Sales-to-List
Ratio (%)

Snapshot



20

\$1,384K

\$694

100.2%

YoY % Chg.



-25.9%

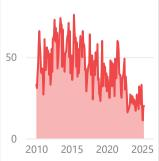


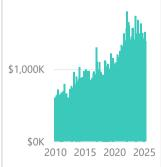


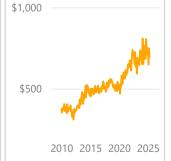


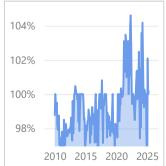
**Trends** 











**Definitions** 



Existing SFR Sales: Closed

transactions of properties listed on various MLSs across the state during the current month for the selected geography and property characteristics. **Existing SFR Median Price:** 

Median price of all closed sales listed on MLSs across the state during the current month for the selected geography and property characteristics.

Existing SFR Med. Price/Sq. Ft.:

Median price per square foot of all closed sales listed on MLSs during the current month for the selected geography and property characteristics. Existing SFR Med. Sales-to-List

Ratio (%): Gan between selling

Ratio (%): Gap between selling and listing prices for homes sold on MLSs during the month for the selected area and property characteristics.





Sierra Madre

Monovia Quarte

Arcadia

South Monrovia

Temple City

South Monrovia

West Co

Arcadia, Bradbury, Duarte, Monrovia, Sierra Madre & Temple City (All Boards)

April 2025



Existing SFR Median Price Existing SFR
Median
Price/Sq. Ft.

Existing SFR
Median
Sales-to-List
Ratio (%)

# Snapshot



54

\$1,352K

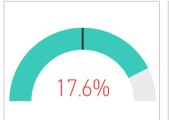
\$697

101.4%

YoY % Chg.



-18.2%

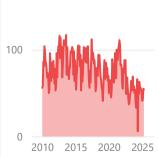


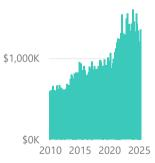


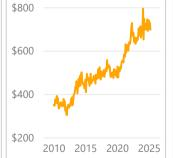


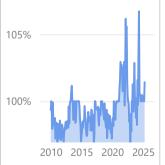
**Trends** 











## **Definitions**



## Existing SFR Sales: Closed

transactions of properties listed on various MLSs across the state during the current month for the selected geography and property characteristics.

## **Existing SFR Median Price:**

Median price of all closed sales listed on MLSs across the state during the current month for the selected geography and property characteristics.

## Existing SFR Med. Price/Sq. Ft.:

Median price per square foot of all closed sales listed on MLSs during the current month for the selected geography and property characteristics.

## Existing SFR Med. Sales-to-List

Ratio (%): Gap between selling and listing prices for homes sold on MLSs during the month for the selected area and property characteristics.